

Maryam G. jasim

# The Freezing of Some Nutrients Using Plasma

gmarieam@gmail.com Ministry of Education, Rusafa Second Directorate of Education, Baghdad, Iraq

ABSTRACT	most green technolo today, it is also wide hazardous bacteria fi plasma, cutting-edg Inactivating spores a the modern technolo consists of free elect (UV) radiation crea mechanism by whi optimization and wi understanding these effectiveness and eff variation when using of the wide variety o	erms produce resistant spores and poisons, reducing the efficacy of ogy. Formerly, plasma's primary usage was in surface disinfection; ely employed in the food processing business. They are removing rom food and food items like fruits, vegetables, dairy, and meat using ge green technology, or environmentally friendly techniques. and deactivating enzymes and toxins, respectively, are areas where ogy of cold plasma has proven to be vastly superior. Cold plasma trons, ions, reactive atomic and molecular species, and ultraviolet ted when a gas is ionized nonthermal. However, the specific icch cold plasma is effective has remained unknown. Optimal despread use of cruel plasma treatment in food processing require mechanisms and the likely elements that can restrict or boost their fects. For example, there is no thermal damage or limited output g cold plasma to modify the surface of solid or liquid foods (because f gas, power, plasma type, and other input parameters).
Keywords:		Plasma at room temperature; microbiological spores; food safety;

Keywords:	Plasma at room temperature; microbiological spores; food safety;
-	food quality; food quality

### Introduction

The food business is facing difficulties due to consumers' shifting preferences away from chemically and thermally processed food and toward less processed options that they view as healthy. More than ever, reliable methods are available to ensure that processed food has not been tampered with, keeping consumers as safe possible [1]. As a consequence of as technological improvements, we can now give solutions with nutritious and delicious minimum loss of quality. Recent findings were presented the most weight when producing this review on plasma therapy. Cereals, dairy, meat, fish, eggs, poultry products, nuts, seeds, fruits, vegetables, spices, and herbs were all discussed about the consequences of cold plasma treatment [2]. This study aims to determine how different types of food are affected by

complicated plasma interaction and to assess the decontamination effects of this process. Alternative, effective, and safe methods for preserving food products and agricultural produce have arisen because of food science and technology breakthroughs. These advancements were made to accommodate the taste preferences of trending consumers and to ensure the safety of consumers [3–5]. emerging environmentally friendly Most technologies used to preserve food block the growth of microorganisms and, at higher intensities, kill off the organisms themselves. The presence of microbial spores in food constitutes a significant hazard to food safety. However, most food preservation and storage methods, such as pasteurization and freezing, suppress mav efficiently or inactivate pathogenic bacteria. Spore-forming microorganisms are notorious for contaminating final products due to their resistance to the treatments employed in food processing and preservation. To begin with, any food preservation technique worth its salt needs to involve some treatment that prevents the reproduction of microbial spores. Although they can successfully deactivate vegetative cells of microbes, several developing technologies still need to be capable of removing spores from the environment. Spores of microorganisms can endure harsh conditions and treatments, including thawing, heating [6], freezing, and UV radiation [7-9]. Recently, Laroque et al. [10] released another review that goes into great detail about the most promising cold plasma sources and operation modes, the effects of operating circumstances on plasma properties, and the effectiveness of this technology in food processing. In this review, we analyzed the development of cold plasma procedures that kill pathogens without negatively impacting the taste or safety of the food. Previous literature reviews looked at the molecular-level impacts of cold plasma species on food components and developed methods mitigate to these interactions. A study by Saremnezhad et al. [11] covers the effects of cold plasma on the chemical structure of several food components and the influence these changes have on the qualities of the meal. In contrast, this article aims to feature the cold plasma approach as a contemporary perfect green preservation method bv explaining its merits, superior features at spore inactivation, the process of microbial inactivation, and aspects that should be regarded to guarantee the best outcomes. However, biofilm formation on food contact surfaces is a significant safety problem in the food business due to the possibility of contamination; thus, the most original contribution of this paper is an examination of how biofilm can be disturbed through the use of plasma treatment.

# 2. Plasma Technology

Several environmentally friendly methods have been implemented in the food sector to eliminate harmful bacteria that can cause poor product quality and, in extreme cases, recalls and outbreaks of foodborne illness. As a result,

discussions on using environmentally friendly techniques to preserve and store food for longer have heated up. Plasma has emerged as an exciting new nonthermal decontamination solution in the food sector over the past decade. Plasma is a promising new nonthermal decontamination method that has been widely used in the food sector over the past decade. Decontamination of medical equipment and settings [12-15], destruction of heat-sensitive biological besides chemical agents [16], degradation of trash also toxic residues [17], in addition textiles [18-20] are just some of the various applications of this technology beyond the food business. Plasma, including ionized or partially ionized gases, is used in this technique to neutralize poisonous microbes, enzymes, and toxins in food. The major plasma components are free radicals, which either heating gas can generate to high enough temperatures in a sealed container with a vacuum strong enough or by zapping the gas molecules with radio or microwave radiation.

According to some definitions, plasma is the fourth state of matter (i.e., solid, liquid, gas, and plasma). Reactive species include both neutral and charged particles. Molecules that lose electrons also gain an advanced energy state as they disintegrate into their atomic elements and enter a plasma state. Ionized or partially ionized gases are used in this method to destroy harmful microorganisms, enzymes, and poisons in food. Free radicals are the primary building blocks of plasma, and either heating gas can produce them in a vacuum or by using radiofrequency or microwave energy to excite the gas molecules. In general, reactive species include both neutral and charged components.

Although in the plasma state, molecules break apart into their constituent atoms, shedding electrons and gaining a more excited energy level [21]. Since advances in plasma physics have allowed the generation of "cool plasma" at room temperature and pressure, inducing plasma no longer necessitates highly high energy levels. This produced cold plasma has medical uses for sterilization [13].

However, during sterilisation, cold plasma has revolutionized food preservation by offering a safer solution with minimal effect on the food's

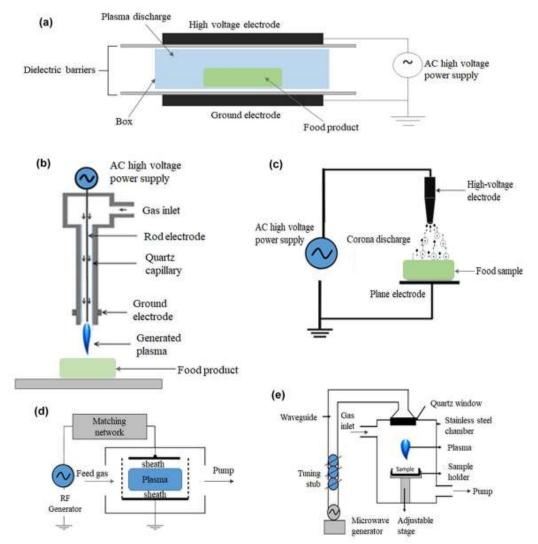
ISSN: 2795-7667

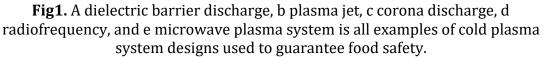
#### Volume 18| May 2023

#### ISSN: 2795-7667

nutritional and organoleptic properties. The partial ionization of gas molecules results in cold plasma **[22]**.

Several cold plasma designs are set up in Fig. 1 to ensure food safety. To generate plasma, a dielectric barrier discharge (DBD) is used to spread current across dielectric materials between electrodes (see Fig. 1a). There are five plasma-generating primarv processes employed in the MW food processing sector, including dielectric barrier discharge (DBD), plasma jet (PJ), corona discharge (CD), radio frequency (RF), and microwave [23, 24]. Figure 1b depicts the structure of a plasma jet, with an intake gas flowing between electrodes while the outer electrode is grounded. The free electrons produced by the middle electrode, driven by the high-voltage power source, collide with the gas molecules to generate a wide range of reactive species. Current flowing from a high-potential electrode into a room full of air or other gases causes a region of plasma to form around the electrode, as depicted in Fig. 1c. However, as shown in Fig. 1d, RF plasma is generated by directing a gas flow through an RF field. Helicon wave sources, capacitively coupled plasma, and inductively coupled plasma can all be classified as RF plasmas. Two parallel electrodes are placed side by side in a vacuum chamber, with a small gap separating them [23-24]. It can be used methodologically between 1 and 100 MHz [25]. On the other hand, a magnetron generates a microwave discharge with a frequency of about 2.45 GHz. which is typical of electromagnetic waves (Fig. 1e).





## 3. Constraints on Cold Plasma's Efficacy

Several variables affect how well cold plasma treatment works, from the microbes to the foods used and the plasma's operating conditions. Adjusting the instrument's voltage, frequency, treatment time, and working gas composition will affect the outcome of the therapy. The inactivation of Bacillus atrophaeus spores in a hermetically sealed packing [26] was shown to be extremely sensitive to the selection of process parameters for dielectric barrier discharge high voltage atmospheric cold plasma. After being exposed to plasma for 60 seconds, spore counts in every gas examined dropped by more than six log10 cycles. However, 60 seconds of indirect exposure reduced spore counts by either 2.1 or 6.3 log10 processes depending on the gas type. Researchers found that relative humidity played a significant role in the effectiveness of high-voltage atmospheric cold plasma in killing bacterial spores. The antibacterial effects of cold plasma therapies are controlled by several parameters [27, 28]. Similar results were seen when cold plasma was applied to almonds for 30 seconds at increasing voltages [29]. The success of plasma-mediated microbial inactivation depends on the gas utilized to form the plasma; many different gases can be excited produce plasma. For the killing of to Campylobacter jejuni, using nitrogen gas in a dielectric barrier discharge plasma was shown to have no effect (p > 0.05) on the number of viable cells compared to air. However, when the air was added to the nitrogen gas at a 2% (vol/vol) concentration, the number of CFUs decreased by 0.8 logs (p 0.05) [30]. Both internal and external factors significantly impact how long perishable foods last and what kinds of microorganisms they contain. In a similar vein, the success of a food preservation routine depends on some elements [31]. Treatment with cold plasma is beneficial against several infectious agents. However, the composition of food components may affect their antibacterial efficiency (e.g., fat, protein, carbohydrate content). Microscopic study has been done to clarify the implications of food composition and nature on the efficacy of cold

# significant difference. However, there was no significant difference in the inactivation rates of G. stearothermophilus spores exposed either indirectly or directly **[35]**.

#### 4. The Cold Plasma Treatment: Pros and Cons Compared to Other Methods

As a consequence of the transition away from processing based on chemical preservatives to processing mediated by green technology, there has been a proliferation of technologies that are looking for use in the food processing industry. This transition has been orchestrated by shifting consumer preferences, safety concerns, and food regulations. Sadly, the majority of the eco-friendly technologies that have been presented cannot be implemented due to prohibitively expensive equipment, negative impacts on product quality, incompatibility with certain food kinds, or an inability to provide adequate protection for food products. The use of cold plasma has demonstrated many

#### Volume 18 | May 2023

#### ISSN: 2795-7667

benefits and applicability for treating various food types. This is important because some bacteria, like microbial spores, enzymes, and poisons, can survive other types of disinfection and still contaminate food. The cold plasma method has several possible uses in the food business, as shown in Figure 2. Cold atmospheric plasma's versatility makes it useful in many fields, such as medical and food. As a bonus, there is very little danger involved when with cold atmospheric plasma; working however, without uniformity about the treatment parameters and the biological effects

of those parameters [36]. Decontamination of food products with uneven surfaces may increase the risk of internalization of microorganisms, leading to a decline in food quality. Cold plasma therapy is often touted to preserve food quality; however, even little modifications can harm the meal's aesthetics, leading to a drop in sales. Lipid oxidation is one example of a chemical reaction that might cause problems. Cold plasma treatment of mackerel was found to promote lipid oxidation. Mackerel slices had a similar reduction in oleic acid and eicosapentaenoic acid concentration [37].

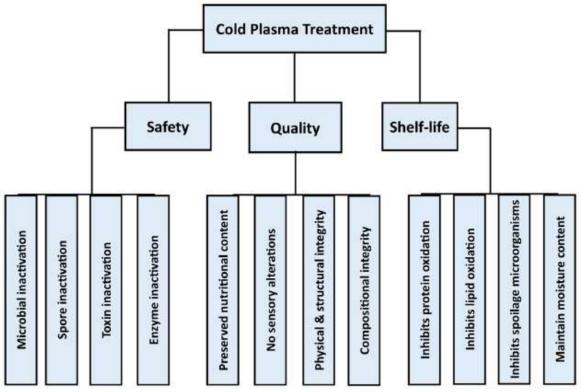


Fig2. Cold plasma processing benefits food preservation.

# 5. Industrial Use of Cold Plasma

Reactive oxygen species (ROS) in cold plasma is problematic because it leads to lipid oxidation, particularly in meat tissue and fish, and the creation of fatty acids, aldehydes, hydroxyl acids, and keto acid, all of which contribute to the development of off-flavours and odours during storage **[38]**. The presence of these substances decreases the product's appeal and its longevity on the shelf. Extremely polymerized oligosaccharides (such as those found in juices) are degraded by ozonolysis when applying cold plasma technology **[39]**. Especially in industrial settings, the technology's significant gas consumption is often considered a disadvantage **[40]**. Another significant barrier is the hefty initial investment required to implement cold plasma technology. In addition, cold plasma therapy is linked to unfavourable changes in the treated foods' textural qualities, acidity, and decolourization. Cold plasma has a deleterious effect on the sensory attributes of products of animal origin due to the acceleration of lipid oxidation. The application of cold plasma technology presents several promising prospects. The effectiveness and feasibility of cold plasma technology for wastewater purification have been established in some studies. Decontaminating wastewater with cold plasma reduces contaminant levels [40]. After treating water with cold plasma. many dangerous bacteria were eliminated, and it was found that the spike protein in the water was significantly inactivated, making it less likely that coronavirus would be transmitted [41-45]. Therefore, CP's potential for use in wastewater remediation is enhanced when combined with other acceptable treatments.

# 6. Inhibition of Biofilm Formation by Cold Plasma Technology on Food-Contact Surfaces

Cross-contamination can occur when biofilm forms on food contact surfaces. Biofilms occur on food contact surfaces and allow microorganisms to thrive despite exposure to high temperatures, disinfectants, and other stresses. Biofilms protect cells against foodgrade sanitisers, antibacterial compounds, and treatment processes using food their exopolymeric matrix. Quorum sensing helps biofilm cells resist antimicrobial chemicals. Quorum sensing allows cells to respond collectively environmental to changes, producing neutralizing enzymes and poisons. Several chemical and technical ways inactivate planktonic cells but not sessile biofilm cells. The exopolymeric matrix is a barrier to the antibacterial agent, increasing the required dose or concentration to kill the bacterium. Convective transport and diffusion are both

hampered by biofilm architecture and water channels.

Biofilms destroved are bv plasma. Staphylococcus aureus and Escherichia coli biofilms were disturbed by 70% and 85%, respectively, after 4 minutes of exposure to an atmospheric-pressure dielectric-barrier discharge plasma **[46]**. Atmospheric air plasma inactivated E. coli also Listeria innocua biofilms. plasma destroyed biofilm cells Air and Scanning electron structure. microscopy showed plasma treatment disrupted biofilms and formed bacterial cell pores [47]. Bacterial inactivation was caused by atmospheric air plasma-induced reactive oxygen and nitrogen species. Plasma type, delivery method, and gas mix affect plasma species penetration into samples. Through water routes, active plasma species reach bacterial biofilm cells. Figure 3 shows the destruction of biofilms caused by plasma. After ten days, plasma could break through а 30-layer, 15-micrometre-thick biofilm of Porphyromonas gingivalis and kill all bacteria inside [48]. Penetration of cold plasma is affected by the gas used to generate it and the intensity, voltage, and free radical species created in the process. Despite  $O_3$ 's chemical stability and lower gas phase concentration than H<sub>2</sub>O<sub>2</sub>, Liu et al. [49] found that H<sub>2</sub>O<sub>2</sub> penetrates better than nitrous/nitric acid and  $O_3(aq)$ . Additionally, active plasma species oxidatively destroy the exopolymeric matrix, exposing the cells to plasma directly. The use of atmospheric cold plasma technology has been shown to reduce quorum sensing-regulated components of Pseudomonas aeruginosa [50] and has the potential to eliminate biofilms.

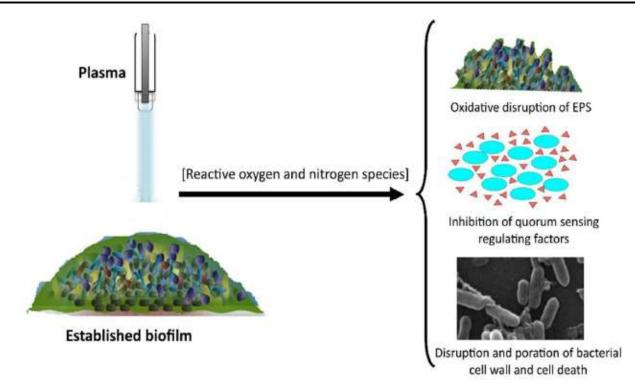


Fig4. Plasma-induced biofilm breakdown.

# 7. Conclusion

In recent years, cold plasma treatment has been gaining favour in the food sector. This is owing to the treatment's purported efficacy in the inactivation of microorganisms, the destruction of toxins and enzymes, and a mild to nonexistent impact on the qualities of the food. Many studies and reviews have been conducted to shed light on the mechanism by which the cold plasma approach inactivates microbial spores. Despite this, the specific mechanism of cold plasma has yet to be completely understood. In this article, the many different hypothesized mechanisms described in research articles have been examined, which should serve as a guide for future research. More technical change is expected in the food production and processing industries as they continually adjust to the changing demands and limits imposed by customers. Cold plasma is one of the most advancements recent in nonthermal technologies that have shown to be helpful to the food business. These technologies have a lower impact on food's sensory, flavorful, and textural characteristics. Several types of research on a wide variety of foods have each provided evidence that supports the conclusion

that plasma therapy is a beneficial component of the food processing industry. However, it is essential to examine the efficacy of this treatment across a range of physiological and microbiological conditions and to have a thorough understanding of the mechanism of action of the cold plasma treatment and the role of the produced radical species.

# References

- 1. Marsh, K., & Bugusu, B. (2007). Food packaging—roles, materials, and environmental issues. Journal of food science, 72(3), R39-R55.
- Hernández-Torres, C. J., Reyes-Acosta, Y. K., Chávez-González, M. L., Dávila-Medina, M. D., Verma, D. K., Martínez-Hernández, J. L., ... & Aguilar, C. N. (2021). Recent trends and technological development in plasma as an emerging and promising technology for food biosystems. Saudi Journal of Biological Sciences.
- Hernández-Hernández H, Moreno-Vilet L, Villanueva-Rodríguez S (2019) Current status of emerging food processing technologies in Latin

America: novel nonthermal processing. Innov Food Sci Emerg Technol 58:102233

- 4. Khouryieh HA (2021) Novel and emerging technologies used by the US food processing industry. Innov Food Sci Emerg Technol 67:102559
- 5. Rifna E, Singh SK, Chakraborty S, Dwivedi M (2019) Effect of thermal and nonthermal techniques for microbial safety in food powder: recent advances. Food Res Int 126:108654
- 6. Silva FV (2018) Differences in the resistance of microbial spores to thermosonication, high pressure thermal processing and thermal treatment alone. J Food Eng 222:292–297
- Cortesão M, De Haas A, Unterbusch R, Fujimori A, Schütze T, Meyer V, Moeller R (2020) Aspergillus niger spores are highly resistant to space radiation. Front Microbiol 11:560
- 8. Nicholson WL, Galeano B (2003) UV resistance of Bacillus anthracis spores revisited: validation of Bacillus subtilis spores as UV surrogates for spores of B. anthracis Sterne. Appl Environ Microbiol 69:1327–1330
- 9. Setlow P (2001) Resistance of spores of Bacillus species to ultraviolet light. Environ Mol Mutagen 38:97–104
- 10. Laroque DA, Seó ST, Valencia GA, Laurindo JB, Carciofi BAM (2022) Cold plasma in food processing: design, mechanisms, and application. J Food Eng 312:110748
- 11. Saremnezhad S, Soltani M, Faraji A, Hayaloglu AA (2021) Chemical changes of food constituents during cold plasma processing: a review. Food Res Int 147:110552
- 12. Isbary G, Shimizu T, Li Y-F, Stolz W, Thomas HM, Morfill GE, Zimmermann JL (2013) Cold atmospheric plasma devices for medical issues. Expert Rev Med Devices 10:367–377
- 13. Klämpfl TG, Isbary G, Shimizu T, Li Y-F, Zimmermann JL, Stolz W, Schlegel J, Morfill GE, Schmidt H-U (2012) Cold

atmospheric air plasma sterilization against spores and other microorganisms of clinical interest. Appl Environ Microbiol 78:5077–5082

- 14. Konesky G (2013) Cold plasma decontamination device. Google Patents
- 15. O'Connor N, Cahill O, Daniels S, Galvin S, Humphreys H (2014) Cold atmospheric pressure plasma and decontamination. Can it contribute to preventing hospitalacquired infections? J Hosp Infect 88:59– 65
- 16. Güçeri S, Fridman A, Gibson K, Haas C (2008) Plasma assisted decontamination of biological and chemical agents. Springer
- 17. Moutiq R, Pankaj S, Wan Z, Mendonca A, Keener K, Misra N (2020) Atmospheric pressure cold plasma as a potential technology to degrade carbamate residues in water. Plasma Chem Plasma Process 40:1291–1309
- 18. Shahidi S, Ghoranneviss M, Moazzenchi B
  (2014) New advances in plasma technology for textile. J Fusion Energy 33:97–102
- 19. Shishoo R (2007) Plasma technologies for textiles. Elsevier
- 20. Sparavigna A (2008) Plasma treatment advantages for textiles. arXiv preprint. https:// arxiv. org/ abs/ 0801. 3727. Accessed Nov 2021
- 21. Varilla C, Marcone M, Annor GA (2020) Potential of cold plasma technology in ensuring the safety of foods and agricultural produce: a review. Foods 9:1435
- 22. Misra NN, Yadav B, Roopesh MS, Jo C (2019) Cold plasma for effective fungal and mycotoxin control in foods: mechanisms, inactivation effects, and applications. Compr Rev Food Sci Food Saf 18:106–120
- 23. Laroque DA, Seo ST, Valencia GA, Laurindo JB, Carciofi BAM (2022) Cold plasma in food processing: design, mechanisms, and pplication. J Food Eng 312:110748
- 24. Ganesan AR, Tiwari U, Ezhilarasi P, Rajauria G (2021) Application of cold

plasma on food matrices: a review on current and future prospects. J Food Process Preserv 45:e15070

- 25. Takahashi K, Nakano Y, Ando A (2017) Frequency-tuning radiofrequency plasma source operated in inductivelycoupled mode under a low magnetic field. J Phys D Appl Phys 50:265201
- 26. Patil S, Moiseev T, Misra N, Cullen P, Mosnier J, Keener K, Bourke P (2014) Influence of high voltage atmospheric cold plasma process parameters and role of relative humidity on inactivation of Bacillus atrophaeus spores inside a sealed package. J Hosp Infect 88:162– 169
- 27. Olatunde OO, Benjakul S, Vongkamjan K
  (2019) Dielectric barrier discharge cold atmospheric plasma: bacterial inactivation mechanism. J Food Saf 39:e12705
- 28. Olatunde OO, Benjakul S, Vongkamjan K (2019) High voltage cold atmospheric plasma: antibacterial properties and its effect on quality of Asian sea bass slices. Innov Food Sci Emerg Technol 52:305– 312
- 29. Labarrere CA, Woods J, Hardin J, Campana G, Ortiz M, Jaeger B, Reichart B, Bonnin J, Currin A, Cosgrove S (2011) Early prediction of cardiac allograft vasculopathy and heart transplant failure. Am J Transplant 11:528–535
- 30. Kim J-S, Lee E-J, Kim Y-J (2014) Inactivation of Campylobacter jejuni with dielectric barrier discharge plasma using air and nitrogen gases. Foodborne Pathog Dis 11:645–651
- 31. Smet C, Noriega E, Rosier F, Walsh J, Valdramidis V, van Impe J (2016) Influence of food intrinsic factors on the inactivation efficacy of cold atmospheric plasma: impact of osmotic stress, suboptimal pH and food structure. Innov Food Sci Emerg Technol 38:393–406
- 32. Akbas MY, Ozdemir M (2008) Effect of gaseous ozone on microbial inactivation and sensory of flaked red peppers. Int J Food Sci Technol 43:1657–1662

- 33. 123. Kim JE, Lee D-U, Min SC (2014) Microbial decontamination of red pepper powder by cold plasma. Food Microbiol 38:128–136
- 34. 124. Young S, Setlow P (2003) Mechanisms of killing of Bacillus subtilis spores by hypochlorite and chlorine dioxide. J Appl Microbiol 95:54–67
- 35. Morris AD, McCombs GB, Akan T, Hynes W, Laroussi M, Tolle SL (2009) Cold plasma technology: bactericidal effects on Geobacillus stearothermophilus and Bacillus cereus microorganisms. Am Dent Hyg Assoc 83:55–61
- 36. Boehm D, Bourke P (2019) Safety implications of plasmainduced effects in living cells–a review of in vitro and in vivo findings. Biol Chem 400:3–17
- 37. 138. Albertos I, Martín-Diana A, Cullen P, Tiwari BK, Ojha S, Bourke P, Álvarez C, Rico D (2017) Effects of dielectric barrier discharge (DBD) generated plasma on microbial reduction and quality parameters of fresh mackerel (Scomber scombrus) fillets. Innov Food Sci Emerg Technol 44:117–122
- 38. Ekezie FGC, Sun DW, Cheng JH (2017) A review on recent advances in cold plasma technology for the food industry: Current applications and future trends. Trends Food Sci Technol. 69:46–58
- 39. 146. Almeida FDL, Cavalcante RS, Cullen PJ Frias J, Bourke P, Fernandes FAN, Rodrigues S (2015) Effects of atmospheric cold plasma and ozone on prebiotic orange juice. Innov Food Sci Emerg Technol. 32:127–135
- 40. 147. Gururani P, Bhatnagar P, Bisht B, Kumar V, Joshi NC, Tomar MS, Pathak B (2021) Cold plasma technology: advanced and sustainable approach for wastewater treatment. Env Sci Poll Res
- 41. Patange A, Boehm D, Giltrap M, Lu P, Cullen P, Bourke P (2018) Assessment of the disinfection capacity and ecotoxicological impact of atmospheric cold plasma for treatment of food industry effluents. Sci Total Environ 631:298–307
- 42. Guo L, Xu R, Gou L, Liu Z, Zhao Y, Liu D, Kong MG (2018) Mechanism of virus

inactivation by cold atmosphericpressure plasma and plasma-activated water. Appl Environ Microbiol 84(17)

- 43. Ma S, Kim K, Chun S, Moon SY, Hong Y (2020) Plasma-assisted advancedoxidation process by a multihole dielectric barrier discharge in water and its application to wastewater treatment. Chemosphere 243:125377
- 44. Wang N, Chen DZ, Zou LS (2015) Influence of nonthermal plasma pretreatment on the scaling characteristics of viscous oil wastewater during evaporation. Appl Therm Eng 75:779–788
- 45. Guo L, Yao Z, Yang L, Zhang H, Qi Y, Gou L, Kong MG (2020) Plasmaactivated water: An alternative disinfectant for S protein inactivation to prevent SARS-CoV-2 infection. Chem Eng J. 421(Part 2):127742
- 46. Khosravi S, Jafari S, Zamani H, Nilkar M (2021) Inactivation of Staphylococcus aureus and Escherichia coli biofilms by air-based atmospheric-pressure DBD plasma. Appl Biochem Biotechnol 193:3641–3650
- 47. 104. Patange AD, Simpson JC, Curtin JF, Burgess CM, Cullen P, Tiwari BK (2021) Inactivation efficacy of atmospheric air plasma and airborne acoustic ultrasound against bacterial biofilms. Sci Rep 11:1– 14
- 48. 105. Xiong Z, Du T, Lu X, Cao Y, Pan Y (2011) How deep can plasma penetrate into a biofilm? Appl Phys Lett 98:221503
- 49. 106. Liu D, Liu Z, Chen C, Yang A, Li D, Rong M, Chen H, Kong M (2016) Aqueous reactive species induced by a surface air discharge: heterogeneous mass transfer and liquid chemistry pathways. Sci Rep 6:1–11
- 50. 107. Ziuzina D, Boehm D, Patil S, Cullen P, Bourke P (2015) Cold plasma inactivation of bacterial biofilms and reduction of quorum sensing regulated virulence factors. PLoS ONE 10:e0138209